## 3.5. Being guided by the rules

#### 3.5.0. Overview

Derivations are now more varied in form and sometimes more complex than in the last chapter, but simple knowledge of when rules may be applied is enough to guide their development

## 3.5.1. Approaching derivations

Each rule can be applied independently of the others, and each choice of a rule to apply turns on a simple description of the circumstances in which it is applied.

#### 3.5.2. An example

An extended example illustrates the sort of thinking that guides the development of a derivation.

#### 3.5.3. A procedure

This sort of thinking can be summarized as a procedure for developing derivations.

Glen Helman 01 Aug 2013

# 3.5.1. Approaching derivations

If we set aside the rules LFR and Adj, the general advice for starting and continuing derivations is to do anything the rules permit you to do. That is, any rule that can be applied to a goal or active resource of any gap is a legitimate way of proceeding. Some choices may lead to longer derivations than others; but the safety of the rules insures that you can never go off in the wrong direction, and their progressiveness insures that you will always move some distance toward the end.

The rules other than LFR and Adj are shown in the following tables. The one on the left shows the exploitation rules for resources and the planning rules for goals. The simplest way of approaching derivations is to apply these rules as often as possible using the rules from the right-hand table to close gaps whenvever possible.

Rules for developing gaps			Rı
logical form	as a resource	as a goal	
conjunction	Ext	Cnj	
$\phi \wedge \psi$			
			senten
negation	CR	RAA	resource
φ	(if φ is not atomic		
	and the goal is $\perp$ )		
atomic		IP	
contonoo			


Rules for closing gap	os.
when to close	rule
the goal is also	QED
a resource	
sentences φ and ¬ φ are	Nc
resources & the goal is \( \pm\$	
T is the goal	ENV
⊥ is a resource	EFO


The further rules LFR and Adj can be used to simplify derivations in some cases but they are never needed; and, when a gap will not close, they may simply delay the inevitable dead end. For this reason, the rules in the tables above are labeled basic rules and are counted as part of the basic system of derivations.


Glen Helman 01 Aug 2013


## 3.5.2. An example


As an example of the use of the basic system, let us look at the further derivation for the argument of 3.2.x 2d that was promised in 3.3.3. The possible ways of proceeding at each stage are described in the commentary at the left.



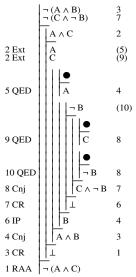








The complete derivation is shown below.



Glen Helman 01 Aug 2013

## 3.5.3. A procedure

rule condition
QED the goal
No the goal

ENV the goal is T

The common features of the thinking used at each stage in the development of this derivation can be captured in a procedure that can be applied repeatedly to guide the development of any derivation. Restarting the procedure introduces a new stage in the derivation, and the procedure will be restarted one final time after the last stage in order to confirm that the derivation has reached its end.

- Choose an open gap. Find all the open gaps of the derivation. If there are none, the derivation is closed and you are done. If there is more than one, pick one to work on (it does not matter which).
- Identify its proximate argument. Find the goal and the active resources of the
  gap you are working on; and, for each of these, identify the kind of sentence it
  is—that is, decide whether it is T, L, a conjunction, a negation, or an atomic
  sentence.
- Check for closure. Check whether the gap can be closed using one of the rules in the following table:

Rules for closing gaps
ons for applying it
l is among the resources
l is $\perp$ , and there are sentences $\varphi$ and $\neg \varphi$ among the resources

EFQ \(\perp \) is a resource

If the conditions for applying one of these rules are met, apply the rule, and start again at step 1.

4. Choose a sentence to work on. Find which, if any, of the goal and active resources has a rule that may be applied at this stage. That is, for each of these sentences check whether a basic rule (outlined in the table below) applies to a resource or goal of that sort and check whether any additional requirements are met.

	Exploitation	and planning rules	
kind of sentence		rule for this sentence as a resource	an a goal
	conjunction	Ext	as a goal Cnj
negated	non-atomic sent.	CR (when the goal is $\perp$ )	RAA
•	atomic sentence	none	
	atomic sentence	none	IP
	T or ⊥	none	none

If there is no sentence to which a rule can be applied, you have reached a dead-end open gap; mark it as such and you are done. If there is more than one sentence to which a rule may be applied, pick one to work on (it does not matter which).

Apply a rule. Apply the rule you have identified to the sentence you have found, and start again at step 1.

The choice of a gap or sentence to work on does not matter in the sense that whether a gap eventually closes or reaches a dead end does not depend on the way such a choice is made. Of course, such a choice can make a difference for the length of the derivation; but the difference will often amount to only one stage or a line or two.


This procedure describes a way of applying the rules; and, even though it allows some choice, it is more restrictive than the rules alone. For example, it forces you to close a gap you are working on if that is possible even if the rules would also allow you to develop the gap further. In that case, it simply enforces good sense, but it is also restrictive in one way that can length a derivation: no allowance is made for the option of exploiting a resource in more than one gap at once (i.e., in the same stage of development). Consequently, you should regard this procedure as merely a rough guide that may be supplemented by shortcuts when you see that they are possible. Such shortcuts include the use of available but inactive resources with rules like QED and the use of non-basic rules like Adj and LFR.

Glen Helman 01 Aug 2013

#### 3.5.s. Summary

- 1 Any step in a derivation that is allowed by the basic rules (that is, for now, all rules except LFR and Adj) is safe and will take the derivation some way towards completion. We call the system of derivations limited to those rules the basic system. There will often be different orders in which the basic rules can be applied, and such differences may lead to longer or shorter derivations. The use of non-basic rules can sometimes shorten derivations still further, but those rules may not bring a derivation any closer to is final state.
- 2 Although insight or foresight can help to shorten a derivation, all that is needed to complete a derivation is an understanding of what rules may be applied at any given stage. This is illustrated in the commentary on an extended example.
- 3 Derivations can be approached systematically through a 5-step procedure that is applied repeatedly until all gaps close or the derivation reaches a dead end.

The following table collects all rules we have now seen (and, as with the table of 2.4.s, the rule labels are links to the original statements of the rules):



Glen Helman 01 Aug 2013

# 3.5.x. Exercise questions

- 1. For each of the claims of entailment shown below, construct a derivation using only the basic rules and annotate it to show explicitly how it is the result of following the procedure given in 3.5.3. Provide one note for each pass through the procedure—i.e., one note for each stage followed by one for the final pass through the procedure that confirms that the derivation is done. Each note should indicate (i) the open gap chosen (or the fact that all gaps are closed), (ii) the proximate argument of this gap and either the rule (or rules) by which it may be closed or the rule (or rules) that may be applied to develop it, and (iii) whether the gap is closed, developed, or marked as a dead end (together with the rule used if there was a choice).
  - a.  $\neg A \models \neg (B \land A)$
  - **b.**  $A \wedge B \models B \wedge A$
  - c.  $B \models B \land A$
  - **d.**  $\neg (A \land B), A \models \neg B$
  - e.  $\neg (A \land B), \neg (B \land C) \vDash \neg B$
- 2. More than one derivation using the basic rules can be constructed for each of the claims of entailment below. In each case construct two and also recognize any further possibilities by noting each stage at which there was a choice between different ways of developing the derivation.
  - a.  $A \wedge B \models B \wedge A$
  - **b.**  $\neg (A \land B), B \land C \models \neg A$
  - c.  $\neg (A \land B), \neg (B \land C) \vDash \neg B$

The exercise machine does not generate exercises of this sort; but, of course, you may use it to generate the derivations that are described in the answers.

Glen Helman 01 Aug 2013

# 3.5.xa. Exercise answers

- 1. The rules that may be applied are indicated in the annotations for these derivations by bracketed subscripts on elements of the proximate argument, on the sentence to which the rule is applied in the case of development rules and on the slash between resources and goal in the case of closure rules.
  - (3)  $B \wedge A$ 2 В (3) A 3 Nc 1  $1 \text{ RAA} \mid \neg (B \land A)$
- 1. One open gap.  $\neg \ A \ / \ \neg \ (B \land A)_{[RAA]}.$ Developled.
- One open gap  $A, B \wedge A_{[Ext]} / \bot$ Developed.
- One open gap  $\neg A, B, A \mid_{[Nc]} \bot.$ Closed gap.
- 4. No gaps open.
- $A \wedge B$ 3 QED В A 4 QED 2 Cnj B∧A
- $\begin{array}{ccc} \text{1. One open gap.} \\ & A \wedge B_{[Ext]} \, / \, B \wedge A_{[Cnj]} \\ & \text{Developed by Ext.} \end{array}$
- One open gap.  $A, B / B \wedge A_{[Cnj]}$ Developed. Chose first open gap.
- A, B/<sub>[QED]</sub> A. Closed gap. One open gap A, B /<sub>[QED]</sub> B. Closed gap.
- No gaps open.
- В (2) c. 2 QED В 0 B. ¬ A ⊭ ⊥ 1 3 3 IP A 1 Cnj  $B \wedge A$
- 1. One open gap.  $B / B \wedge A_{[Cnj]}$ .
  Developed.
- First open gap B/<sub>[QED]</sub> B. Closed gap.
- One open gap. B / A<sub>[IP]</sub>. Developed.
- One open gap. Dead end.
- $_{A}^{\neg}(A\wedge B)$ d. B (5) 4 QED 5 QED В 3  $A \wedge B$ 2 3 Cnj 2 CR Τ 1 RAA | ¬ B

5 IP

4 QED

3 Cnj

1 RAA ¬ B

A

В

 $A \wedge B$ 

I 2 CR

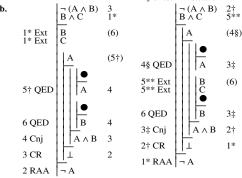
- 1. One open gap.  $(A \wedge B), A / \neg B_{[RAA]}$ Developed.
- One open gap.  $\neg (A \land B)_{[CR]}$ , A, B /  $\bot$ . Developed.
- One open gap  $A, B / A \wedge B_{[Cnj]}$ Developed
- Chose first open gap. A, B /<sub>[QED]</sub> A. Closed gap.
- One open gap A, B /<sub>[QED]</sub> B. Closed gap.
- No gaps open
- $\neg (A \land B)$   $\neg (B \land C)$ 2 6 В (4), (8) 8 QED 1 B. ¬ A. ¬ C ⊭ 1 9 9 IP C 7 Cnj B ∧ C 6 6 CR I

3


2

- 1. One open gap.  $\neg (A \land B), \neg (B \land C) / \neg B_{[RAA]}$ Developed.
- One open gap.  $\neg (A \land B)_{[CR]}, \neg (B \land C)$ Developed by first CR. ¬ (B ∧ C)<sub>[CR]</sub>, B / ⊥.
- One open gap.  $\neg (B \land C), B / A \land B_{[Cni]}$ Developed.
  Chose second open gap.
- ¬ (B ∧ C), B /<sub>[QED]</sub> B Closed gap.
- One open gap.  $\neg (B \land C), B / A_{[IP]}$ Developed. One open gap.
- $\neg (B \land C)_{[CR]}, B, \neg A / \bot.$ Developed.
- One open gap. B,  $\neg$  A / B  $\wedge$  C<sub>[Cnj]</sub> Developed.
- Chose first open gap. B, ¬ A /<sub>[QED]</sub> B. Closed gap.
- One open gap. B, ¬A / C<sub>[IP]</sub>. Developed.
- One open gap  $B. \neg A. \neg C / \bot$ Dead end.

- The stages at which choices are made are indicated by references to notes below that describe the choices that were made.
  - $A \wedge B$  $A \wedge B = 1*$ 2†, 5 A B 2† Ext 2† Ext 1\* Ext 1\* Ext (3‡)3‡ QED В 3† QED В (6) (6) A B 4 QED A 2 2 Cnj  $B \wedge A$ 1 6 Nc 4§ 4§ IP A 1\* Cnj  $B \wedge A$ 
    - \* Chose Ext instead of Cnj † Chose first of 2 gaps
- \* Chose Cnj instead of Ext
  † Chose first of 2 gaps
  and Ext instead of IP
  ‡ Chose first of 2 gaps
  § Chose IP instead of Ext



- Chose Ext instead of RAA † Chose first of 2 gaps
- \* Chose RAA instead of Ext † Chose CR instead of Ext ‡ Chose Cnj instead of Ext § Chose first of 2 gaps \*\* Chose Ext instead of IP



- \* Chose CR on 1<sup>st</sup> premise instead of 2<sup>nd</sup> † Chose second of 2 gaps
- Chose first of 2 gaps
- \* Chose CR on 2<sup>nd</sup> premise instead of 1<sup>st</sup>

- 1st
  Chose second of 2 gaps
  Chose second of 3 gaps
  Chotice that two gaps remain incomplete at the end. They would close if attention were turned to them, but the procedure ends work on a derivation as soon as any open gap has reached a dead end.)

Glen Helman 01 Aug 2013